

# ACTIVITY BOOKLET

Where's that Word Search?	Page 0I
Don't Dilly Dally Do This Dot 2 Dot!	Page 02
Colin's Crazy Maze!	Page 03
Try not to Hangman	Page 04
Sneaky Squares	Page 05
Artist's Corner	Page 06
Chicken Hand	Page 07
Noughts and Crosses	Page 08
Word Wizard	Page 09
Funny Fold Overs	Page 10
Spot the Difference	Page II
Charades	Page 12






How quickly can you find this Summery selection of words?

Sun, Beach, Holiday, Suncream, Plane, Travel, Pool, Sunglasses

										A	B
	а	S	b	С	d	е	f	g	S	S	Ŭ
	h	b	е	а	С	h	i	j	u	u	T
Ç	k		m	а	n	Ο	р	h	n	n	
E	b	S	r	W	x		W	Z	С	g	
	у	t	S	р	W	i	t	S	r	I	
U S	a	b	r	а	1	d	h	е	е	а	U
J	f	g	h	а	i	а	j	k	а	S	UU U
Ę		m	n	0	V	у	n	q	m	S	ļ
	r	h	Ο	Z	а	е	S	е	t	е	
U N	р	0	0		а	b	I	h	t	S	
Ŧ	4	Ę				P				Ψ	



# Don't Dilly Dally... Do This Dot 2 Dot!

Join the dots to reveal a feathery surprise!



### Guide Colin the Chameleon through this muddling maze to lead him to the treasure chest of gold!

03

Start



You need two players for this nail-biting game.

Player One thinks of a word. Make it tough. Player Two guesses one letter at a time. Be careful though, as every wrong letter means that another bit of the gallows/ stickman is drawn.


The word must be guessed correctly before the little guy meets his bitter end!




Sharpen your pencils and get down to tactical business.

With **another player,** take it in turns to draw a line horizontally or vertically to connect two dots next to each other. Once the board starts filling up it's time to put your game plan into action and form some sneaky squares.

When you have a full square brand it with your initial... the player with the most squares wins!







## Let your imagination run wild!


Grab your felt tips and create a masterpiece!

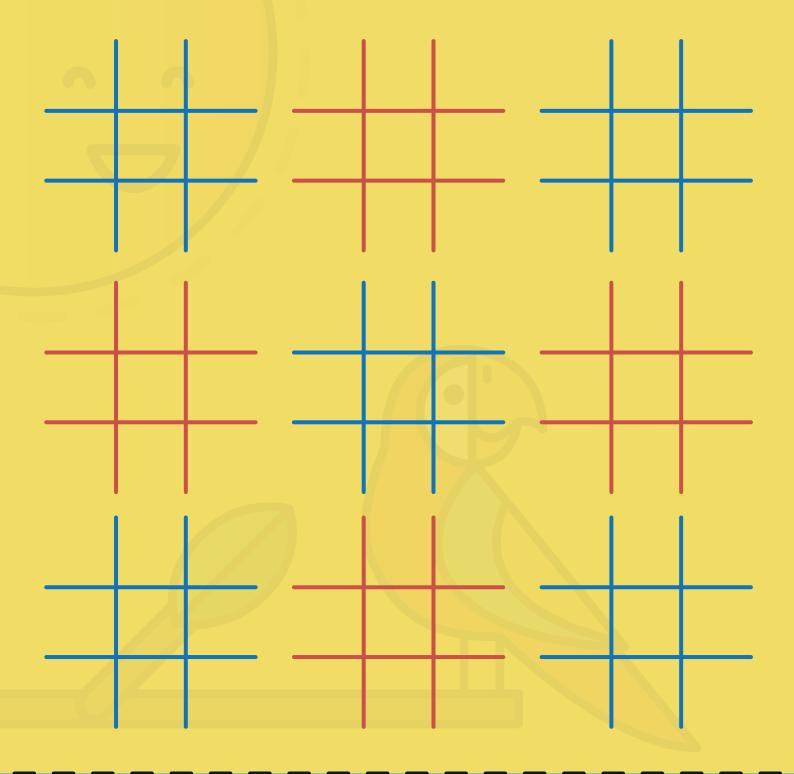


Use the template as a guide.

Take a piece of paper, draw around your hand and see how easy it is to turn it into a chicken!

Colour it in, cut it out and cluck to your heart's content.







One of you is "X" and one of you is "O."

Take it in turns to mark a space in the grid with your symbol.

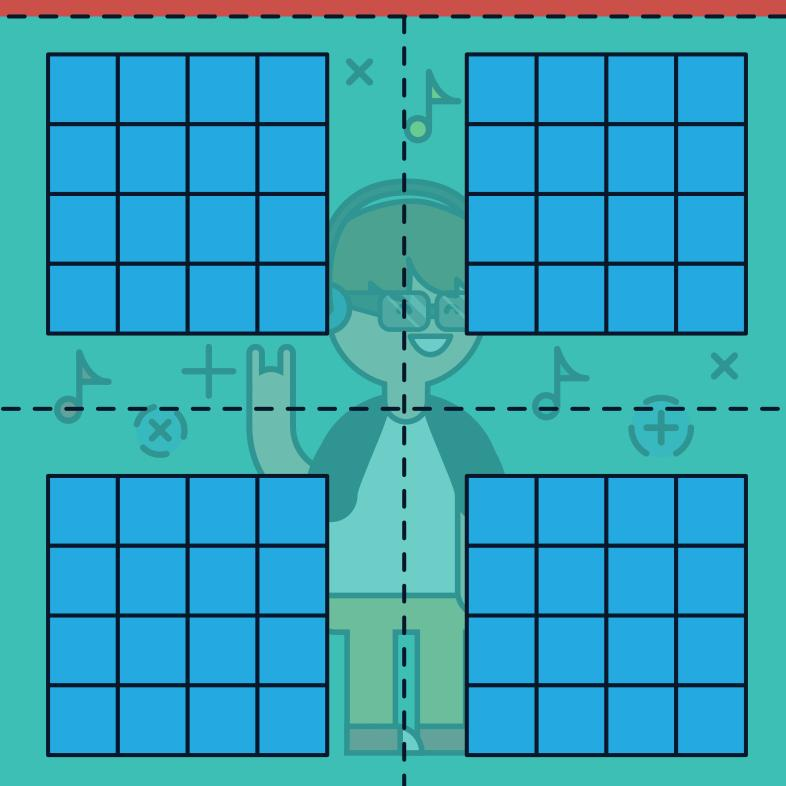
Whoever manages to get three of their symbols in a row horizontally, vertically or diagonally is the winner... **it's game on!** 



#### The more the merrier for this game!

Each person has their own grid (tear them out of the sheet and hand them out.) Make sure you hide the grid from your other opponents.

Take it in turn to all say a letter and fill in the grid with these letters as you go. Once it is full, set a time limit of 2 minutes and see how many 4 letter words you can make. Think hard... the player with the most words wins!





Fold your piece of paper and take it in turns to draw a body part or an item of clothing.

You'll be rolling around the floor in fits of giggles when you unravel it to reveal your crazy creation!



#### All is not what it seems sometimes...

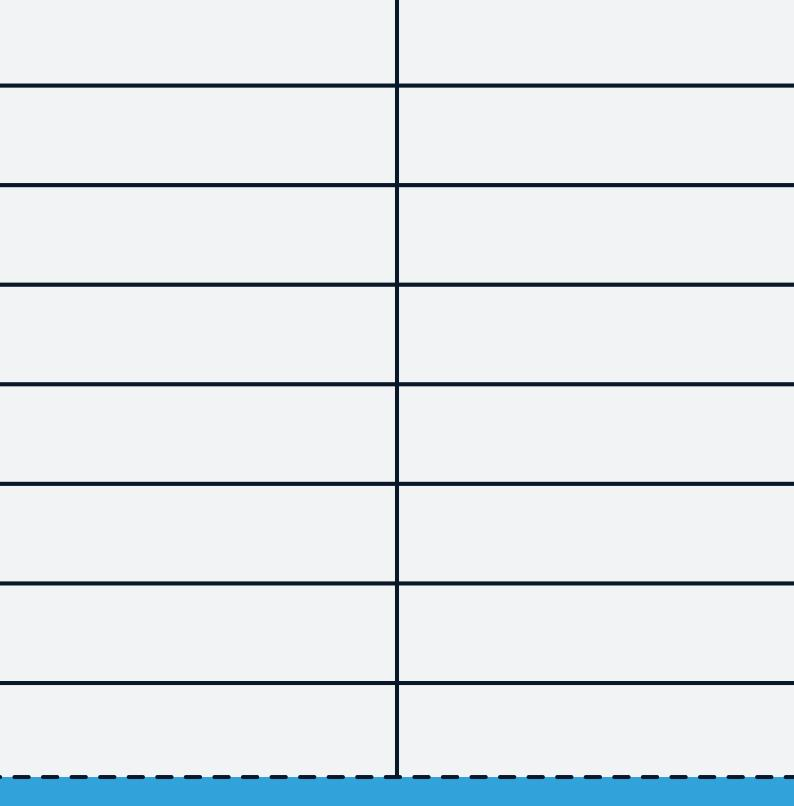
#### there are **ten differences** between these seemingly identical pictures.

#### The question is, can you find them all?!

Answers: 1 less coconut, Blimp decal color, Missing Satellite dish, Missing windows, Boys Tee shirt, Octopus tentacle, Town hall roof color, Missing Dolphin, Missing Bracelet









A game for all the family! Scribble a phrase/ name of a book or film on one of the bits of paper.

Take it in turns to act out your chosen phrase/ name of book or film without saying a word.

This will test your acting skills to the max!

